



CAPABILITIES

For Institutional Investors Use Only

Securities are offered through Finalis Securities LLC Member FINRA/SIPC.

S. Jordan Associates and Finalis Securities LLC are separate, unaffiliated entities.



DISCLOSURE STATEMENT

This presentation, including without limitation any information, estimates or projections contained herein or made in connection with this presentation, either in writing or orally or other format, (this "Presentation") is being furnished by or on behalf of The Translational Genomics Research Institute ("Company"). Any information contained in this Presentation is for informational purposes only and has not been independently verified. The Presentation may contain confidential and/or proprietary information and is provided for the exclusive use of the recipient and may not be reproduced, provided or disclosed to others, or used for any other purpose, without written authorization by S. Jordan Associates and the Company, and upon request must be returned to the Company or S. Jordan Associates.

S. Jordan Associates is not a Registered Investment Advisor, Broker/Dealer, Financial Analyst, Financial Bank, Securities Broker or Financial Planner, and any recipient of this Presentation acknowledges and agrees that S. Jordan Associates is not acting, nor is required to act, in any such capacity in connection with any transaction involving the Company pertaining to the matters contained herein. This Presentation is not intended to be and does not constitute financial advice or any other advice, is general in nature and not specific to any recipient. Recipients are responsible for their own investment research and investment decisions. Recipients should not construe any such information or other material as legal, tax, investment, financial, or other advice. Nothing contained on this Presentation constitutes a solicitation, recommendation, endorsement, or offer by the Company or S. Jordan Associates or any of their affiliates or any third party service provider to buy or sell any securities or other financial instruments in this or in any other jurisdiction in which such solicitation or offer would be unlawful under the securities laws of such jurisdiction. This Presentation does not address the circumstances of any particular individual or entity. S. Jordan Associates is not a fiduciary by virtue of any person's use of or access to this Presentation or the information contained herein. Recipients alone assume the sole responsibility of evaluating the merits and risks associated with the use of any information or other content in this Presentation before making any decisions based on such information or other content.

The Company, S. Jordan and Associates and their respective affiliates make no representation or warranty (express or implied) as to the accuracy or completeness of this Presentation and none of them will have any liability for any recipient's use of this Presentation or any other oral, written, or other communications transmitted to the recipient in the course of its evaluation of the Company, including without limitation, any improper use or defamatory, offensive, or illegal conduct of recipient or any other users. This Presentation is provided on an "as is" basis without warranties of any kind, either express or implied, including but not limited to warranties of intellegal conduct of recipients or a particular purpose. The disclaimers of liability contained herein apply to any damages or injury caused by any failure of performance, error, omission, interruption, defect, delay in operation or transmission, computer virus, communication line failure, theft or destruction or unauthorized access to, alteration of, or use of record, whether for breach of contract, tortious behavior, negligence, or under any other cause of action. In exchange for accessing this Presentation, recipients agree not to hold Company or S. Jordan Associates or any of their affiliates or any third-party service provider liable for any possible claim for damages arising from any use by or decision made by recipients based on information or other content made available to recipients in or through this Presentation.

Any recipient of this Presentation acknowledges and agrees that the Company, S. Jordan Associates and their affiliates are not liable for any use of this Presentation or reliance on any information from this Presentation. In no event will the Company, S. Jordan Associates or any of their affiliates be liable for any direct, incidental, special, or consequential damages (including but not limited to lost profits or trading losses) arising out of the use of or inability to use this Presentation. S. Jordan Associates and their affiliates do not endorse and are not responsible for the accuracy or reliability of any opinion, advice, information or statement on this Presentation.

This Presentation includes certain forward-looking statements, estimates and projections provided by, and with respect to the anticipated future performance of, the Company. In some cases, recipients can identify forward-looking statements by terminology such as "may", "estimates", "anticipates", "intends", "will", "should", "could", "expects", "believes", or "predicts". Such statements, estimates, and projections reflect various assumptions and elements of subjective judgment made by management concerning anticipated results, which are subject to business, economic, and competitive uncertainties and contingencies, many of which are beyond the control of the Company and which may or may not prove to be correct. This Presentation contains certain projected financial information that reflects management's projections as to anticipated future results based upon assumptions that are inherently uncertain, including assumptions as to the size of the market in which it competes, general industry conditions, and other factors. The assumptions are based upon management's judgment. As a result, no representation or warranty is made as to the feasibility of the projected financial information included in this Presentation.

This Presentation is not, and under no circumstances should be construed as, a solicitation to act as a securities broker or dealer in any jurisdiction. Recipients should not regard this Presentation as a substitute for the exercise of their own judgment. The Company reserves the right to negotiate with one or more prospective third parties at any time and to enter into a definitive agreement relating to a transaction with the Company without prior notice to the recipient or other prospective third parties. Also, the Company reserves the right, at any time, to terminate the further participation in the investigation and process by any party and to modify any procedures without giving advance notice or providing any reason thereof. The Company also reserves the right during the evaluation period to take

OPERATIONAL, BUSINESS DEVELOPMENT, AND BANKING EXPERIENCE



SCOTT JORDAN

Founder / CEO

https://www.linkedin.com/in /siordan1/



Project Manager https://www.linkedin.com/in

LINDA SU

/linda-su-60491861/

- C-Level Operations Experience Chief Financial Officer (CFO) / Chief Business Officer (CBO) for private and public (NASDAQ) biotechnology companies leveraging non-dilutive funding, strategic partnerships, and the capital markets to advance development programs through proof-of-concept clinical studies
- Business Development / Investment Banking Expertise Over 30 years of structuring licensing agreements, closing Seed / Series rounds, cross-over financings, equity lines, and \$1 / \$3 shelf offerinas
- Facilitated "Exits" via Mergers and Acquisition (M&A), Initial Public Offerings (IPOs), and Alternative Public Offerings (APOs - Special Purpose Acquisition Companies - SPAC / reverse mergers)
- Works across various business development and operational areas including investor relations, intellectual property, finance, and capital raising
- Manages SJA Customer Relations Management (CRM) Cloud-Based Platform, Hubspot, targeting and engaging with potential strategic partners / investors on behalf of life science, medical device, and diagnostic clients





S. JORDAN ASSOCIATES – SERVICE OFFERINGS

NON-DILUTIVE FUNDING

S. Jordan Associates (SJA) is proficient identifying non-dilutive capital sources from Local, State (Cancer Prevention Research Institute of Texas - CPRIT) and Federally sponsored institutions (NIH / SBIR)

Guide clients through the application process and work collaboratively to implement best practices leading to successful awards





STRATEGIC ADVISORY/BUSINESS DEVELOPMENT _

SJA engages with strategic partners seeking to outsource R&D via traditional and novel partnerships (option-to-buy / license). Services provided to emerging growth companies includes:

- Assessing the competitive landscape and benchmarking against industry deal averages (upfront payments, royalties, milestones)
- Targeted outreach to large biopharmaceutical, diagnostic, and medical device companies managed within SJA's proprietary Customer Relationship Management (CRM) system
- Negotiating term sheets with prospective partners optimizing client deal metrics and shareholder return on investment (ROI)

PRIVATE COMPANY FINANCINGS

SJA exceeds client financing objectives by accessing the company's extensive network of institutional, angel group syndicates, and alternative investors (accredited, family offices, hedge funds) to finance early to mid-stage biotech companies through major value inflection points / milestones

Effective at negotiating and closing Seed / Series rounds with institutional capital sources (venture capital, cross-over) and identifying / gaining commitment from "Lead" sponsors pivotal to securing investor syndicates



"EXITS" / PUBLIC COMPANY FINANCINGS

SJA works diligently evaluating viable exit / public company financing vehicles including mergers and acquisitions, initial public offerings (IPOs), and alternative public offerings (reverse merger, SPAC) aligned with capital market conditions and company-specific attributes

Alternative Public Offerings (APOs):

Leverage strong relationships with sell-side banks and reverse merger / SPAC sponsors identifying public shells, submitting proposals to win auctions, and negotiating / closing term sheets on behalf of private companies seeking to list on public market exchanges (i.e. NASDAQ)



ACHIEVEMENTS 2022 - 2023: SPAC - AUM BIOSCIENCES

SOURCED SPAC / SPONSOR – MOUNTAIN CREST ACQUISITION CORP

- The Mountain Crest SPACs are a series of blank check companies each formed for the purpose of effecting a merger, share exchange, asset acquisition, share purchase, reorganization or similar business combination with one or more businesses
- AUM Biosciences, a clinical-stage biotechnology company advancing a clinical stage pipeline designed to deploy multi-faceted inhibition strategies to reverse cancer resistance, and Mountain Crest Acquisition Corp. V (Nasdaa: MCAG), a publicly-traded Special Purpose Acauisition Company whose management team has an impressive pedigree of successful SPAC transactions, announced on October 20, 2022, a definitive business combination agreement. https://hubs.ly/Q01qq2XC0
- De-SPAC projected to close in the Q1 of 2023 \$69m of Cash-in-Trust prior to redemptions









BANKING ENGAGEMENT - PIPE

- Signed banking engagement with EF Hutton to act as Placement Agent for raising a \$30-50M PIPE Financing round
- SJA supervising EF Hutton's banking activities including investor targeting / engagement with fundamental (VC) and structured financina capital sources









FILINGS / LEGAL

Working closely with SPAC sponsor, advisors, and legal teams to complete SEC security filings













ACHIEVEMENTS 2021: GENE THERAPY & IMMUNE-ONCOLOGY

NON-DILUTIVE FINANCING – INOMAGEN THERAPEUTICS

- S. Jordan Associates (SJA) acted as financial advisor to Inomagen
 Therapeutics assisting with securing a \$3.67M NIH SBIR Fast Track Phase 1/2
 Grant to develop a novel gene therapy for Atrial Fibrillation (AF)
- The award includes \$462,689 from the National Heart, Lung, and Blood Institute (NHLBI) to complete the 'Phase 1' segment of development which includes optimizing gene doses and electroporation parameters required for atrial gene delivery
- Upon successful completion of the Phase 1 segment, RTI eligible to receive an additional \$3,212,600 in NIH funding to carry out the 'Phase 2' segment, which will include determining optimal dose of gene therapy required to attenuate established electrical remodeling in AF

ABOUT INOMAGEN THERAPEUTICS, https://inomagen.com

 Inomagen Therapeutics, Inc. is a privately held biotechnology company with technology licensed from Northwestern University (NU) dedicated to delivering the promise of gene therapy for treating serious cardiovascular diseases such as atrial fibrillation



\$3.67M NIH SBIR Fast Track Grant



Non-Dilutive Funding



PRIVATE COMPANY FINANCING – IMMUNOGENESIS

- S. Jordan Associates (SJA) acted as financial advisor to ImmunoGenesis assisting with raising a \$14.5M convertible note
- Lead investors include the founders of Chicago-based hedge funds (Magnetar Capital and Peak6), early-stage venture capitalists (BioAdvance, Texas Halo Fund) and secondary markets trading firm / crossover investor (Adit Ventures)

ABOUT IMMUNOGENESIS, https://www.immunogenesis.com/

- ImmunoGenesis formed to develop products from the lab of Dr.
 Michael A. Curran, Associate Professor, Department of Immunology at
 MD Anderson Cancer Center who worked closely with Nobel
 Laureate, Dr. James Allison, and is on the patent for CTLA-4 (cytotoxic
 T-lymphocyte-associated protein 4 Ipilimumab / Yervoy) inhibition
- Development programs to overcome immune resistance in "cold" tumors unresponsive to current checkpoint inhibition therapies which comprise the majority of all cancers



\$14.5M Convertible Note



Private Placement

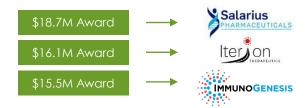


ACHIEVEMENTS 2016 - 2020

NON-DILUTIVE FUNDING

- Secured awards from the Cancer Prevention Research Institute of Texas (CPRIT)
 resulting in ~\$35M of non-dilutive capital advancing three drug programs through
 Investigational New Drug (IND) enabling studies
- Leverage non-dilutive capital during early stages of development to reach critical milestones resulted In subsequent financing rounds priced at higher valuations





STRATEGIC ADVISORY/BUSINESS DEVELOPMENT

- Out-licensed South Korean rights to Salarius Pharmaceuticals / Iterion Therapeutics' lead compounds (Seclidemstat, Tegavivint) to HLB Lifesciences Co.
- Negotiated licensing terms including upfront payment, milestones, and royalties
- Established joint research committees monitoring progress and report findings to respective board members





PRIVATE COMPANY FINANCINGS

 Raised development funding from academic Institutions, angel groups, and accredited / institutional investors (venture capital)



"EXITS" / PUBLIC COMPANY FINANCINGS

- Identified, awarded, negotiated, and closed a term sheet / public shell with Flex Pharma (FLRX) resulting in Salarius Pharmaceuticals listing on NASDAQ via a reverse merger in 2019
- Facilitated a \$10.9M equity line with Aspire Capital, a private, long-only investment fund focused on making investments in publicly traded companies
- Closed a \$11M \$1 offering with Ladenburg Thalmann funding Salarius through Phase 1 / 2 clinical milestones







TOMBSTONES 2016 - 2020





\$1.6M Convertible Note

S1 OFFERING



\$11.0M in Common Stock

SERIES A



\$6.4M Convertible Preferred

SERIES A1 / A2



\$10.0M Convertible Preferred

REVERSE MERGER



FLEXPharma

\$46.3M Deal Value

SERIES SEED



S2M in Proceeds

EQUITY LINE



KspireCapital

\$10.9M in Common Stock

S. KOREAN RIGHTS



\$1M Upfront Payment

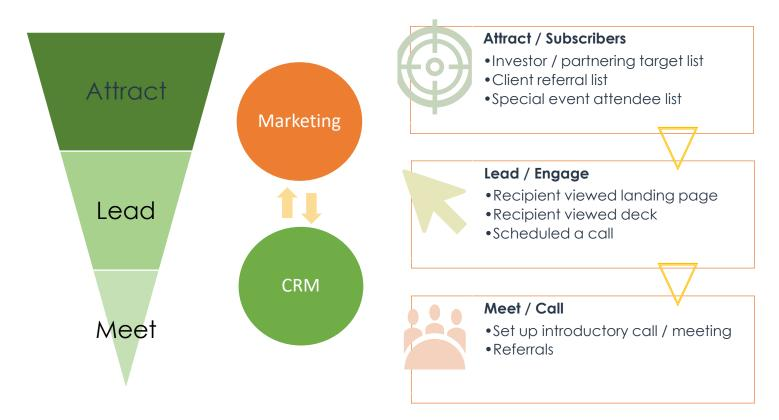


TRANSACTION HISTORY 2005 - 2016





EMAIL MARKETING - NUTURING RELATIONSHIPS THROUGH EMAIL CHANNEL



EMAIL MARKETING STRATEGY - OPTIMAL MESSAGE, AUDIENCE, TIME



Messaging content

General outreach / Brand recognition

News update

Event sign up

Collaboration announcement

Capital raising / Partnering



Targeted audience

Investors
Strategic buyers
Strategic partners
Key opinion leaders
Bankers



Timing

Highest open rate

Highest engagement rate

Campaign specific time sensitivity



The <u>Translational Genomics Research Institute</u> (TGEN) and affiliate of City of Hope, a nonprofit medical research institute dedicated to conducting groundbreaking research, would like to schedule a meeting to discuss their novel pre-clinical CDK7 program.

CDK7 regulates cell cycle and super-enhancer dependent oncogene expression and is correlated with poor prognosis in many cancers (e.g. breast, gastric, hepatocellular, epithelial ovarian, pancreatic cancers).



Below are links to the company's non-confidential deck and Calendly if you would like to schedule a call with TGEN to learn more about this promising small molecule program.



Regards, Scott Jordan S. Jordan Associates www.sjordanassociates.com scott@sjordanassociates.com

UTILIZING HUBSPOT DATA TOOLS (CRM) TO MEASURE SUCCESS



Delivery rate

- Delivered
- Bounced
- Spam

Open rate

- Desktop vs. Mobile
- Email providers

Email view time

- Read
- Skimmed
- Glanced

Clicks

HTML click map

- Location of the clicks on the email
- Optimization(s) for button, links, graphics

Clicked link(s)

Content clicked

Lead scoring

Content engagement score for prioritization

Auto-advance life cycle stages

- Leads
- Scheduled a call
- Won / Lost

Dashboard

- Performance review
- Team discussion

DATA IS POWER

Follow up communications

CRM

Group Engagement

Marketing **Automated** "workflow" (marketing) email to those that opened but did not engage

> "Workflow" email targeting specific email group (i.e. more science)

Personal Engagement

> **Automated** "sequence" (personal) email to those based on their engagement

One-on-one messaging based on personal

Ensure conversations and activities connected to the contact database for continuous learning and optimization?




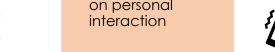


Linked in















ALTERNATIVE PUBLIC OFFERINGS (APO) TEAM

STRONG TRACK RECORD OF FACILITATING APO'S IN THE LIFE SCIENCES INDUSTRY

APO Webinar, "Reverse Mergers and SPACS:
Are Alternative Public Offerings the New Normal For Biotech's Going Public?" – March 18th, 2021 https://hubs.ly/H0JLhtK0



Partner
DLA Piper, LLC (US)



Managing Director
LS Associates

SCOTT JANSSEN

Part of the broader LifeSci Partner platform supporting over 200 clients with IR, PR, partnering / BD, and virtual CFO services



MIKE MONTGOMERY

Managing Partner

Effectus Group

Public filings, audit preparation, mergers and acquisitions, business combinations, financial due diligence, and integration



SCOTT JORDAN
Founder / CEO

S Jordan Associates

Raise private placements and concurrent financings, licensing / partnership agreements, M&A, and APOs – Reverse / SPAC



DAVID STRUPP

Co-CEO

Ignyte Acquisition Corp.

Investment banker facilitating 18 reverse merger transactions and concurrent financings and SPAC Sponsor - Ignyte



APO SERVICES — INCEPTION TO CLOSING TRANSACTIONS

APO COORDINATION

S. Jordan Associates manages **APO** Process on Behalf of SPAC Sponsors / Private Companies Including Facilitating Public Company Readiness and Capital Supporting APO Transactions



Legal / Public Company Readiness



→ Pr

Project Management / Capital Support



Close

Legal

- Legal advice and document preparation / negotiation including M&A, tax and securities law
- SEC disclosure and periodic reporting quidance

Finance / Interim C-Level

- Evaluation and implementation of financial controls
- Recruiting and leading the internal accounting and finance team members
- Investor and public relations strategies and leadership

Accounting / Controls

- ➤ Audit readiness
- S-4 prep (F Pages, MDA, Pro Forma)
- > Internal controls
- Accurate, reliable and timely KPI and financial reporting

Investment Banking

- Forecasting and financial / cash flow modeling
- Capital raises including venture capital (Series A>), concurrent and cross-over financings (PIPES), and public market offerings
- Introduction to SPACs. reverse merger sponsors
- > Term sheet negotiations

SPAC Sponsor / Banking

- SPAC Sponsor (Ignyte Acquisition Corp)
- Introduction to SPAC and reverse merger clients of Ladenburg Thalmann

'Virtual' Team

STEPHEN ALICANTI

SCOTT JANSSEN

MIKE MONTGOMERY

SCOTT JORDAN

DAVID STRUPP

















APO PUBLIC READINESS CHECKLIST

Strategic

Have you built an IPO or De-SPAC roadmap with specific subject matter experts, work stream, and milestones?

Who is the project owner / manager and do they have experience with this complex process?

Has the board reviewed the plan and key dates?

Have you performed a Board "audit" to make sure you have the people, skills, and governance in place to lead a company into and operate effectively as a public company?

Are the internal shareholders and experts on the Board held accountable for their portion of the project?

Have you engaged a team of expert consultants to support the project (e.g. attorney's, financial and technical accounting, consultants,

auditors, D&O insurance providers)?

Have you prepared accurate, reliable, and timely financial and scientific reports that will be required as a public company?

Do you have reliable forecasting and subsequent actual to forecast reporting?

Finance / Accounting

Reviewed monthly closing book process / gap analysis necessary?

Team in place to implement financial planning and analysis including the review of budgt vs. actual processes?

Audited financials? If not, has the company received quotations from potentail auditing firms?

Company discussed with management / Board final selection of auditors?

Company worked with auditors / director of finance from an accounting firm to complete the audit?

Completed a 409A valuation that can be substantiated under PCAOB standards?

Reviewed the cap table ensuring all supporting documentation in place including all financial transactions?

Set up data base to collect company information such as contracts, stock option grants, financial statements for efficient gudit process?

Capital Raise

Developed a plan and timeline for next financing?

Completed an investor deck review by Investor Relations and financial experts ensuring synergistic with financial forecasts and budget?

Reviewed 5 / 10-year financial plan and balance sheet?

Reviewed a list of possible Series / Cross-over investors and selected a banker to assist with the process?

Initiated the IPO / De-SPAC roadmap with estimated timelines, assigned workstreams to stakeholders and consultants?



INITIAL PUBLIC OFFERING (IPO) vs SPAC

Pro and Con Con	Pro	
	IPO	SPAC
Certainty of Pricing, Pre-Transaction Launch and Closing	Lower: "2" Step Process - From Closing of the Crossover to the Pricing of the Offering, Significant Risk Associated with Intrinsic (Pipeline News) and Extrinsic (Macro Issues) Events Creating Risk Around the Raise and Valuation	Higher: "1" Step Process - Ability for Crossover and De-SPAC to Close Simultaneously; Increased Certainty of Pricing / Closing Provided Deal Negotiated Behind "Closed Doors" Between SPAC Sponsor and Targeted Company
Timeline / Considerations for Going Public	Longer (~12+ Months): Extended Timeline of a Typical IPO Process Given Crossover and IPO Not Closed Simultaneously and Road Show Requirement for Pricing of the deal	Shorter (~3-6 Months): For a Merger Target, the Timeline for Pubilic Offering is shorter than a traditional IPO given "1" step process - De-SPAC / Crossover
Potential Liquidity Event for Existing Shareholders	No	Yes
Potential Liquidity Event for Existing Shareholders Potential Management Earn-Outs and Structuring Flexibility	No No	Yes: Merger Target Could Earn Future Equity Milestones if Pipeline Delivers More than the SPAC Sponsor Expected, or if Certain Price Targets Are Met
Potential Management Eam-Outs		Yes: Merger Target Could Earn Future Equity Milestones if Pipeline Delivers More than the SPAC

INITIAL PUBLIC OFFERING (IPO) vs SPAC

	IPO	SPAC
Valuation	Pro: Priced via a Multi-Day Book-Building Process with Multiple Investors Putting in their Orders Con's: IPO Pricing Largely Driven by the Pricing Appetite of a Few Large Accounts; Risk of Underpriced Public Offerings Resulting in Stock Price Increasing Post-Close Representing significant "Value" "Left on the Table"	Pro's: Higher Valuation - SPAC Price Discovery is Largely a Direct Negotiation Between the SPAC Sponsor and the Target; Concurrent PIPE acts as an Important Source of Price Validation Supporting the Valuation Negotiated by the Sponsor Con's: Higher Valuations Negotiated to Offset Increased Dilution Associated with Sponsor Shares / Warrants; Limiting Number of Companies Eligible to Participate - Higher Enterprise Value Required to Transact
Dilution	Pro: No Dilution From Sponsor Shares / Warrants Con: Sell 25-35% in the Crossover Round + Sell Another 20-30% in the IPO + 'Greenshoe' Dilution	Pro: Because SPACs Replace the Two-Step of Crossover and IPO, Valuations can Approach that of the IPO Itself Resulting in Less Total Dilution (10-15%) Adding Value to Existing Shareholders Con: Additional Dilution Associated with Sponsor Shares, Private Warrants and Public Warrants
Transaction Structure	Rigid Equity Financing Structure with Investors Receiving Preferred Stock, Liquidation Preferences, and Other Protections at Founder's Expense	Flexible Deal Structure With Earnouts Allows Management to Receive Additional Compensation Upon Company Performance
Crossover / Buy Side Allocations	Lower: Especially in IPOs that are Oversubscribed, Crossover / Buy Side Investors Oftentimes Receive Smaller Allocations	Higher: Significant Allocation of Capital to Invest Over Time Especially Meaningful to Large Investment Funds Seeing to Deploy Capital
Optimal Profile: Private Company		(1) Pipeline / Clinical News Flow over Next 1-3 Years (2) Previously Raised \$25 - \$100M in Preferred Stock Financings (3) Access to Crossover Investors

INITIAL PUBLIC OFFERING (IPO) vs SPAC

	IPO	SPAC
Financial Disclosures – SPAC Allowable Disclosures Under PSLRA Review and Subject to Change	Historical Financial Statements Required Stemming From The Private Securities Litigation Reform Act (PSLRA); No Safe Harbor for Forward-Looking Statements	Pro: Safe Harbor for Forward-Looking Statements Applies Providing Companies with More Flexibility to Share Future Earnings Projections Making a Deal More Attractive Especially with Pre-Revenue Companies Con : There's an Emerging Class of Plaintiff Attorney's Looking at the space as a Result
Reduced Investor Risk	N/A	Reduced Investor Risk Given Shares are Redeemable and Oftentimes Receive a Free Warrant Which They Can Keep Even if Not Participating in the De-SPAC
Merger Target	N/A	With a Specific Valuation Mutually Agreed for the Merger, There's a Clear Timetable for Closing the Deal and Trading as a Public Company (the "de-SPAC" process); For a Merger Target, Both the Timeline to Being Public, as well as the Pre-Specified Scale of the Valuation and Capital Raise are Better "Controlled" in a SPAC Process
Post-Finance Outlook	Oftentimes Need to Conduct Several Financing Processes Within 8-12 Months Distracting Management from Company Operations	Public Company with Strong Institutional Investor Base and Access to Public Capital Markets Facilitating Management Focus on Operations
Liquidity	Existing Shareholders Generally Required to Wait Six Months From Closing of the IPO Prior to Selling Shares	Existing Shareholders (Sponsor) Generally Required to Wait One Year From Closing of the Business Combination (De-SPAC) Prior to Selling Shares



SALARIUS PHARMACEUTICALS REVERSE MERGES INTO FLEX PHARMA

- Salarius Pharmaceutical (Nasdaq: SLRX), a clinical-stage oncology company targeting the epigenetic causes of cancers, announced closing a merger with Flex Pharma, Inc.'s wholly owned subsidiary on July 19, 2019
- The newly combined company focused on the continued development of Salarius' clinical pipeline, which targets rare, orphan cancers with lead compound, Seclidemstast, a LSD1 inhibitor (epigenetics validated target)
- Healthios Capital Markets (now Third500 https://www.third500.com/) served as financial advisor in the transaction to Salarius Pharmaceuticals and Wedbush PacGrow advised Flex Pharma

Allocation Percentage - from Summary of Proposed Terms	\$M	%	
Flex Enterprise Value - "Shell"	\$7.2		
Flex Cash at Close	\$3.1		FLEXPharma
Flex Total Fair Value	\$10.3		
Salarius Total Fair Value	\$36.0		Salarius PHARMACEUTICALS The Cancer Epigenetics Company
Total Fair Value of Newco	\$46.3		\$46.3M Deal Value
Allocation Percentage			
Flex		22.3%	
Salarius		77.7%	

TIMELINE / MILESTONES FROM INCEPTION TO REVERSE MERGER CLOSING

